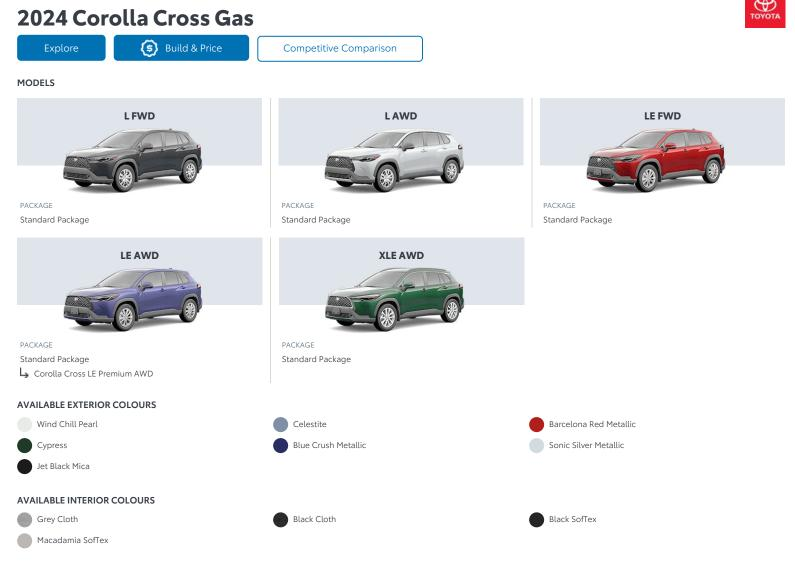
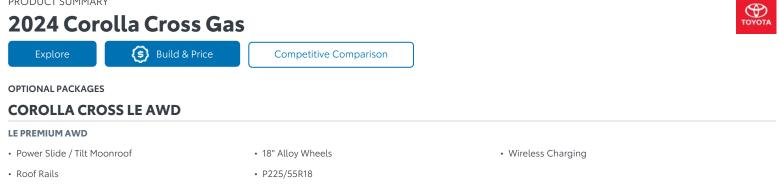
PRODUCT SUMMARY









PRODUCT SUMMARY

2024 Corolla Cross Gas



Explore

Build & Price

Competitive Comparison

STANDARD SPECIFICATIONS

Standard — Not Available Available	L FWD	LAWD	LE FWD	LE AWD	XLE AWD

SAFETY & CONVENIENCE

SAFETY					
Driver Knee Airbag	•	•	•	•	•
Front Passenger Seat Cushion Airbag	•	•	•	•	•
Driver & Passenger Airbag Supplemental Restraint System (SRS)	•	•	•	•	•
Rear Seat Side Airbags	•	•	•	•	•
Front Seat Side Airbags	•	•	•	•	•
Backup Camera	•	•	•	•	
Side Curtain Airbags	•	•	•	•	•
Backup Camera with Back Guide Monitor				-	•
Intuitive Parking Assist with Auto Braking	-	-	-	-	•
SECURITY					
Engine Immobilizer	•	•	٠	•	•
Anti-Theft Alarm System		-	•	•	•
WARNING					
Tire Pressure Monitoring System with Auto Location	•	•	•	•	•
STAR SAFETY SYSTEM					
Star Safety System: Smart Stop Technology, Vehicle Stability Control, Anti-Lock Brakes, Traction Control, Electronic Brake Force Distribution, Brake Assist	•	•	•	•	•
CONVENIENCE					
12Volt Accessory Power Outlet	•	•	٠	•	٠
Front & Rear Cup Holders	•	•	•	•	-
Keyless Entry	•	•	•	•	•
Front Assist Grips	•	•	•	•	•
Rear Assist Grips	•	•	٠	•	•
Sun Visor with Mirror	•	•	-	-	-
Smart Key w/Push Button Start	-	-	٠	•	•
Sun Visor with Mirror and Lamp	-	-	٠	•	•
Wireless Charging	-	-	-	\uparrow	•
Power Rear Door	-	-	-	-	•
2 Front Cup Holders, 4 Rear Cup Holders		-	-	-	•
TOYOTA SAFETY SENSE 3.0					
Full-Speed Range Dynamic Radar Cruise Control	•	•	•	•	•
Auto High Beam	•	•	•	•	•



2024 Corolla Cross Gas					1010
Explore 🚯 Build & Price	Compet	itive Comparison			
STANDARD SPECIFICATIONS Standard — Not Available Available	L FWD	LAWD	LE FWD	LE AWD	XLE AWD
oyota Safety Sense 3.0	•	•	•	•	٠
INFOTAINMENT					
AUDIO					
JSB Audio Input	٠	•	•	•	•
3" Toyota Multimedia w/ Service/Safety Connect up to 10yr trial), Remote/Drive Connect capable Sub. Required)	•	-		877	822
Shark Fin Antenna	•	•	•	•	•
Remote Connect capable (paid sub. required; remote engine start and door lock/unlock not available)	822	•	-	-	67
3" Toyota Multimedia w/ Service/Safety Connect up to 10yr trial), Drive Connect capable (Sub. Required)		•	-	-	-
8" Toyota Multimedia w/ Service/Safety Connect					

8" Toyota Multimedia w/ Service/Safety Connect (up to 10yr trial), Remote Con.(3yr trial), Drive Con. capable (Sub. Required)	-		•	•	-
8" Toyota Multimedia w/ Service/Safety Connect (up to 10yr trial), Remote/Drive Connect (3yr trial)		-			•
TOYOTA MULTIMEDIA					
Wireless Apple CarPlay Compatibility	٠	•	٠	٠	•
Wireless Android Auto Compatibility	•	•	•	•	•

DIMENSIONS

DIMENSIONS

Length mm (in.)	4474 (176.1)	4474 (176.1)	4474 (176.1)	4474 (176.1)	4474 (176.1)
Width mm (in.)	1824 (71.8)	1824 (71.8)	1824 (71.8)	1824 (71.8)	1824 (71.8)
Height mm (in.)	1649 (64.9)	1649 (64.9)	1649 (64.9)	1649 (64.9)	1649 (64.9)
Wheelbase mm (in.)	2639 (103.9)	2639 (103.9)	2639 (103.9)	2639 (103.9)	2639 (103.9)
Seating Capacity	5	5	5	5	5
Ground Clearance mm (in.)	208 (8.2)	208 (8.2)	208 (8.2)	208 (8.2)	208 (8.2)
Gross Vehicle Weight kg (lbs.)	1945.01 (4288.0)	1945.01 (4288.0)	1945.01 (4288.0)	1945.01 (4288.0)	1945.01 (4288.0)
Towing Capacity kg (lbs.)	680 (1499)	680 (1499)	680 (1499)	680 (1499)	680 (1499)
Payload(GVWR-curb weight) kg (lbs.)	540 (1190)	540 (1190)	540 (1190)	540 (1190)	540 (1190)
Cargo Capacity L (cu. Ft.)	609 (21.5)	609 (21.5)	609 (21.5)	609 (21.5)	609 (21.5)
Base Curb Weight kg (lbs.)	1405.00 (3097.5)	1405.00 (3097.5)	1405.00 (3097.5)	1405.00 (3097.5)	1405.00 (3097.5)
Fuel Capacity litres (gal.)	47 (12)	50 (13)	47 (12)	50 (13)	50 (13)
Fuel Consumption - City/Highway/Combined L /100km	7.6/7.0/7.3	8.1/7.4/7.8	7.6/7.0/7.3	8.1/7.4/7.8	8.1/7.4/7.8
Fuel Consumption - City/Highway/Combined mpg	37/40/39	35/38/36	37/40/39	35/38/36	35/38/36
Horsepower (kW)	169 (125)	169 (125)	169 (125)	169 (125)	169 (125)
Turning Circle m. (ft.)	5.8 (19.0)	5.8 (19.0)	5.8 (19.0)	5.8 (19.0)	5.8 (19.0)
Cargo Capacity Behind Front Seats-Max. Cap. L (cu. Ft)	680 (24.0)	680 (24.0)	609 (21.5)	609 (21.5)	609 (21.5)



Explore 🕥 Build & Price	Competi	tive Comparison			
STANDARD SPECIFICATIONS					
🜒 Standard 🛛 — Not Available 1 Available	L FWD	LAWD	LE FWD	LE AWD	XLE AWD
POWERTRAIN & MECHANICAL					
ENGINE					
Variable Valve Timing with Intelligence on Exhaust Cam (VVT-i)	•	٠	٠	٠	-
Variable Valve Timing with Intelligence Electrically Driven on Intake Cam (VVT-iE)	•	•	•	•	-
2.0 Litre 4-cylinder DOHC 16-Valve	•	•	•	•	•
Dual Variable Valve Timing with intelligence (VVT- i)	•	٠	٠	٠	•
Stop and Start Engine System (S&S)	•	٠	٠	٠	•
BRAKES					
Electric Parking Brake (EPB)	•	•	•	•	٠
Rear Disc Brakes	•	•	•	•	•
Front Disc Brakes	٠	٠	٠	٠	٠
STEERING MECHANICAL Electric Power Steering (EPS)	•	•	•	•	•
SUSPENSION					
Front and Rear Stabilizer Bar	•	•	•	•	•
Macpherson Strut Front Suspension	•	•	•	•	•
Torsion beam type rear suspension	•	-	•		
Double Wishbone Rear Suspension	-	٠		٠	•
MECHANICAL FEATURES					
Hill-start Assist Control (HAC)	•	•	•	٠	•
TRANSMISSION					
Sequential Shift Mode	•	•	•	•	•
Continuously Variable Transmission (CVT)	•	٠	•	•	•
INTERIOR					
WINDOWS					
Power Windows with Auto Up/Down for All Windows	•	•	٠	٠	٠
Rear Window Defroster	•	•	•	•	•
Rear Privacy Glass		-	•	•	•





Explore (5) Build & Price	Compet	itive Comparison			
STANDARD SPECIFICATIONS					
● Standard — Not Available ↑ Available	L FWD	L AWD	LE FWD	LE AWD	XLE AWD
Driver Seat Manual Adjustable Recline/Incline, Driver Seat Manual Adjustable Height, Driver Seat Manual Adjustable Fore/Aft	•	•		•	-
Passenger Seat Manual Adjustable Recline, Passenger Seat Manual Adjustable	•	•	٠	•	•
8-way Power Adjustable Drivers Seat	-	-	-	-	٠
SofTex Seats	-	-	-	-	٠
Driver Lumbar Support			-	-	•
STEERING WHEEL					
Tilt & Telescopic Steering Wheel	•	•	•	•	•
CLIMATE CONTROL					
Cabin Air Filter	•	•	٠	•	٠
Manual Air Conditioning	•	•	-	-	-
Automatic Climate Control	-	-	٠	•	-
Dual Zone Automatic Climate Control			-	_	•
INSTRUMENTATION					
4.2-in. colour TFT Multi Information Display	•	•	•	•	-
7-in. Colour TFT Multi Information Display			-		•
INTERIOR MIRRORS					
Day and Night Mechanical Rear View Mirror	•	•	•	•	
Auto-Dimming Rear View Mirror	-	-	-	-	٠
TRIM					
Scuff Plates	•	•	•	•	•
Rear Coat Hook	•	•	•	•	•
Leather Wrapped Shift Knob	-	-	-	-	٠
STORAGE					
Passenger Seatback Pockets	•	•	٠	•	•
TRUNK/CARGO					
Tonneau Cover			•	•	•

EXTERIOR

EXTERIOR					
Front & Rear Splash Guards	٠	•	٠	٠	•
Rear Spoiler	٠	•	٠	٠	•
Power Slide / Tilt Moonroof	-	-	-	\uparrow	•
Rear Bumper Protector	-	-	-	-	•
Roof Rails	-	-	-	\uparrow	•

TIRES



PRODUCT SUMMARY

2024 Corolla Cross Gas

$^{()}$	
ΤΟΥΟΤΑ	

Explore 🧿 Build & Price	Competi	tive Comparison			
STANDARD SPECIFICATIONS					
● Standard — Not Available 🛧 Available	L FWD	LAWD	LE FWD	LE AWD	XLE AWD
Temporary Spare Tire	•	•	•	•	•
P215/65R17	•	•	•	•	-
T155/80D17	•	٠	٠	٠	٠
P225/55R18	-		-	\uparrow	٠
EXTERIOR LIGHTING					
LED Rear Combination Lamps	•	•	•	•	-
Bi-Beam LED Headlamps	-	٠	-	•	-
Premium LED Rear Combination Lamps		-	-	-	•
Fog Lamps		-		-	•
Premium Bi-LED Headlamps	-			-	٠
EXTERIOR MIRRORS					
Power Adjustable Heated Exterior Mirrors	•	•		•	٠
Integrated Signal Lamps	-			•	٠
WIPERS					
Rear Window Wiper	•	•		-	-
Variable Intermittent Wipers	-	-	•	٠	•
Intermittent Rear Window Wiper	-		•	•	٠
WHEELS					
17" Steel Wheels	•	•	-	-	-
Wheel Locks		-	٠	٠	٠
17" Alloy Wheels	-	-	•	•	-
18" Alloy Wheels				\uparrow	•



🕟 Build & Price

Explore

Competitive Comparison



IMPORTANT PRODUCT INFORMATION

This page contains information and product warnings for a wide variety of specifications, not all of which will be specifications that come with your selected vehicle.

Global supply issues affecting the automotive manufacturing industry are causing new vehicle delivery delays and inventory of some vehicles may be limited. Please contact your local Toyota dealer for information about availability of your preferred Toyota vehicle

* Payload Capacity is the calculation of GVWR minus curb weight and should be used for comparison purposes only. The maximum amount of passenger and cargo weight your vehicle can carry is the Load Carrying Capacity indicated on the label(s) on the driver's doorjamb.

** Due to supply chain shortages, until further notice certain 2023 models equipped with the Digital Display Rear View Mirror will be built with the Auto-Dimming Mirror instead. Please reach out to a Toyota dealership for more details.

Connected Services (general mentions)

Driving while distracted can result in loss of vehicle control. Some features may be locked out while the vehicle is in gear. To reduce risk of accident while driving, exercise care when using the systems (even with the voice commands) and obey all local laws concerning use of the systems while diviring (as some laws prohibit the use of electronic devices while operating a vehicle). Once the Connected Services by Toyota trial subscription expires, paid enrollment is required. Apple CarPlay, (Phone and Siri are trademarks of Apple Inc. Android Auto and Google Assistant are trademarks of Google LLC. A compatible customer phone pairing is required and customers are responsible for all data charges. Services are dependent upon connection to a compatible wireless network, provided by a third-party wireless service provider. Toyota is not responsible for cellular network discontinuance and will not provide compensation for reduced service availability.

Remote Connect. Use only if aware of circumstances surrounding vehicle and it is legal and safe to do so (e.g., do not remotely start engine if vehicle is in an enclosed space or vehicle is occupied by a child). Remote Connect depends on factors outside of Toyota' control, including an operative telematics device, a cellular connection, GPS signal, and the availability of a compatible wireless network, without which system functionality and availability may be limited or precluded. Digital Key also requires Bluetooth connectivity. Service may vary by vehicle and region. Requires app download and registration/subscription after trial (if applicable). Terms of Use apply. Data charges may apply. Remote start/stop not available on manual transmission-equipped vehicles. Services subject to change at any time without notice.

Safety Connect depends on factors outside of Toyota's control, including an operative telematics device, a cellular connection, GPS signal, and the availability of a compatible wireless network, without which system functionality and availability may be limited or precluded, including access to response center and emergency support. Stolen vehicle police report required to use Stolen Vehicle Locator. Automatic Collision Notification activates only in limited circumstances. Requires app download/registration and subscription after trial (if applicable). Service subject to change at any time without notice. Terms of Use apply. Service may vary by vehicle and region. See usage precautions and service limitations in Owner's Manual.

Drive Connect services not available in every city or roadway.

Service Connect information provided is based on the last time data was collected from the vehicle and is not real time data. Service Connect is not renewable as a stand-alone service and requires a subscription to any of Safety Connect, Remote Connect or Drive Connect upon trial expiration.

Birds Eye Camera: Cold weather and other environmental factors may limit system. Operates at low speed or when parked. Do not rely exclusively on the system as it is not intended to replace safe attentive operation of the vehicle. You should also look around outside your vehicle, over your shoulder and use your mirrors to confirm clearance.

Qi Wireless charging: Qi wireless charging may not be compatible with all mobile phones, MP3/WMA players and like models. When using the wireless charging system avoid placing metal objects between the wireless charger and the mobile device when charging is active. Doing so may cause metal objects to become hot and could cause burns.

Towing Capability: Before towing, confirm your vehicle and trailer are compatible, hooked up and loaded properly and that you have any necessary additional equipment. Do not exceed any Weight Ratings and follow all instructions in your Owner's Manual. The maximum you can tow depends on base curb weight plus the total weight of any cargo, occupants, and added vehicle equipment "Added vehicle equipment" includes additional standard/optional equipment and accessories added by the manufacturer, dealers, and for vehicle owners. The only way to be certain of your vehicle's exact curb weight is to weigh your vehicle witched weight of any require disabling or removing the kick sensor, and the sensor operation setting in your vehicle should be turned off. See Owner's Manual for limitations.

Toyota Safety Sense (TSS) Drivers should always be responsible for their own safe driving. Please always pay attention to your surroundings and drive safely. Depending on the conditions of roads, vehicles, weather, etc., the TSS systems may not work as intended.

Pre-Collisions System with Pedestrian & Bicyclist Detection: The TSS Pre-Collision System is designed to help avoid or reduce the impact speed and damage in certain frontal collisions only. The Pedestrian and Bicycle Detection system is designed to detect a pedestrian and bicyclist head of the vehicle, determine if impact is imminent and help reduce impact speed. It is not a substitute for safe and attentive driving. System effectiveness depends on many factors, such as speed, size and position of pedestrians and bicyclist, driver input and weather, light and road conditions. Do not overly rely on the Intuitive Intersection Support system. Always visually confirm that it is safe to proceed. System offectiveness depends on the traffic conditions and intersection configuration. Intersection Support will NOT detect pedestrians crossing the road in the same directive. Emergency Steering Assist may not operate if an oncoming vehicle or an obstacle that would prevent a safe evasive manoeuvre are detected.

Automatic High Beam: Automatic High Beam system operates at speeds above approximately 34 km/h. Factors such as a dirty windshield, variable weather, lighting conditions and hilly terrain will limit effectiveness, requiring the driver to manually turn it off.

Lane Departure Alert with Steering Assist: Lane Departure Alert with Steering Assist is designed to read lane markers under certain conditions and provide visual and audible alerts and slight steering force when lane departure is detected. It is not a collision-avoidance system or a substitute for safe and attentive driving.

Dynamic Radar Cruise Control: Dynamic Radar Cruise Control is designed to assist the driver and is not a collision-avoidance system or a substitute for safe and attentive driving practices. System effectiveness depends on many factors such as weather, traffic and road conditions.

Lane Tracing (Trace) Assist (LTA): Lane Tracing (Trace) Assist (LTA) is designed to read visible lane markers and detect other vehicles under certain conditions. When potential lane departure is detected, LTA provides a visual warning and either an audible alert or vibration in the steering wheel and can apply a slight steering force. It is not a collision-avoidance system or a substitute for safe and attentive driving. Effectiveness is dependent on many factors including road, weather and vehicle conditions.

Colours: Not all exterior and interior colour options are available for every model. Some colours are available at an additional cost. Contact your Dealer for more information.

Fuel efficiency estimates: Fuel efficiency estimates were determined using approved Government of Canada Test Methods. Actual fuel consumption will vary based on driving habits and other factors.

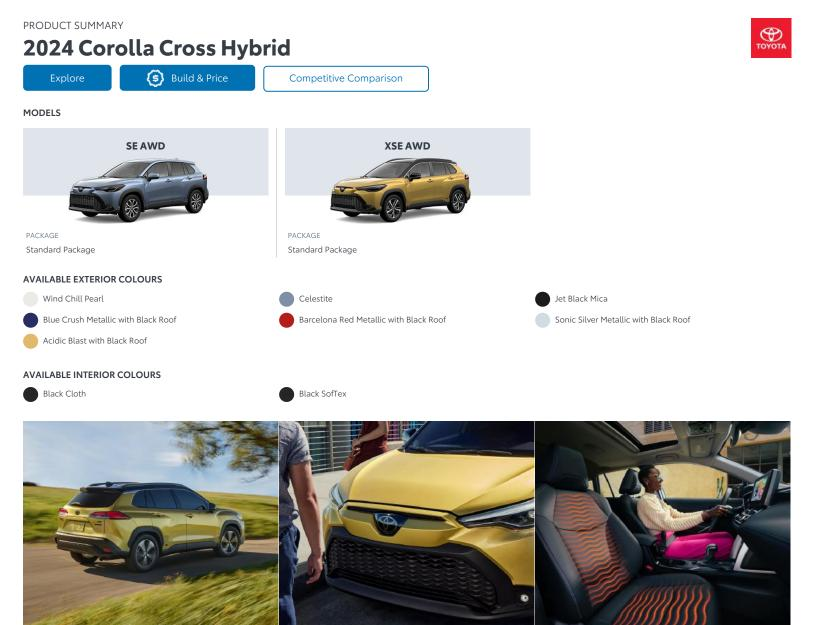
Blind Spot Monitor System and Rear Cross-Traffic Alert System: Do not rely exclusively on the Blind Spot Monitor System and Rear Cross-Traffic Alert System. They are not collision-avoidance systems or substitutes for safe and attentive driving.

Short Range Key Fob Remote Start: Active DCM required. DCM is active during connected services trial periods or with a paid subscription for connected services. Waiving your connected services will deactivate the DCM.

Details on the above features can be found in the Owner's Manuals (available on-line at toyota.ca) or through your local Toyota Dealer and pertains specifically to vehicles sold in Canada at authorized Toyota dealerships only. Every effort has been made to ensure the specifications and equipment described are accurate based on information available at time of creation of this Product Summary. In some cases, certain changes in production capacity, standard equipment, options or product delays may occur which would not be automatically reflected in this Product Summary. Toyota Dealer are vour bests tource for un-to-adte information. The Toyota ca is updated requipment and it or your Toyota Dealer are vour bests source for un-to-adte information.

Date and mileage limitations refer to whichever comes first from the date of first purchase. Warranty coverage is subject to other terms and conditions. Refer to applicable Warranty and Maintenance Guide for full details.





(5) Build & Price

Competitive Comparison

SE AWD

буота

STANDARD SPECIFICATIONS

● Standard 🧼 Not Available 🔨 Available

XSE AWD

SAFETY & CONVENIENCE

SAFETY

Driver Knee Airbag	•	•
Driver & Passenger Airbag Supplemental Restraint System (SRS)	•	•
Rear Seat Side Airbags	•	•
Front Seat Side Airbags	•	•
Backup Camera	•	
Side Curtain Airbags	•	٠
Backup Camera with Back Guide Monitor		•
Intuitive Parking Assist with Auto Braking	-	•
SECURITY		
Anti-Theft Alarm System	•	•
WARNING		
WARNING		
Tire Pressure Monitoring System with Auto Location	•	•
STAR SAFETY SYSTEM		
Star Safety System: Smart Stop Technology, Vehicle Stability Control, Anti-Lock Brakes, Traction Control, Electronic Brake Force Distribution, Brake Assist	•	٠
CONVENIENCE		
12Volt Accessory Power Outlet	•	•
Front & Rear Cup Holders	•	-
Keyless Entry	•	•
Front Assist Grips	•	•
Rear Assist Grips	•	•
Smart Key w/Push Button Start	•	•
Sun Visor with Mirror and Lamp	•	•
Wireless Charging		•
Power Rear Door	117	•
2 Front Cup Holders, 4 Rear Cup Holders	807	•
TOYOTA SAFETY SENSE 3.0		
Full-Speed Range Dynamic Radar Cruise Control	•	٠
Auto High Beam	•	•
Toyota Safety Sense 3.0	•	٠

INFOTAINMENT

AUDIO



Explore Build & Price Competitive Comparison STANDARD SPECIFICATIONS SE AWD

STANDARD SPECIFICATIONS	SE AWD	XSE AWD
 Standard — Not Available	327000	
USB Audio Input	•	•
8" Toyota Multimedia w/ Service/Safety Connect (up to 10yr trial), Remote Con.(3yr trial), Drive Con. capable (Sub. Required)	•	-
8" Toyota Multimedia w/ Service/Safety Connect (up to 10yr trial), Remote/Drive Connect (3yr trial)		•
TOYOTA MULTIMEDIA		
Wireless Apple CarPlay Compatibility	•	•
Wireless Android Auto Compatibility	•	•

DIMENSIONS

DIMENSIONS

Length mm (in.)	4489 (176.7)	4489 (176.7)
Width mm (in.)	1824 (71.8)	1824 (71.8)
Height mm (in.)	1649 (64.9)	1649 (64.9)
Wheelbase mm (in.)	2639 (103.9)	2639 (103.9)
Seating Capacity	5	5
Ground Clearance mm (in.)	203 (8.0)	203 (8.0)
Gross Vehicle Weight kg (lbs.)	2086.53 (4600.0)	2086.53 (4600.0)
Towing Capacity kg (lbs.)	680 (1499)	680 (1499)
Payload(GVWR-curb weight) kg (lbs.)	577 (1272)	557 (1228)
Cargo Capacity L (cu. Ft.)	609 (21.5)	609 (21.5)
Base Curb Weight kg (lbs.)	1510.01 (3329.0)	1530.01 (3373.1)
Fuel Capacity litres (gal.)	40 (11)	40 (11)
Fuel Consumption - City/Highway/Combined L /100km	5.2/6.2/5.6	5.2/6.2/5.6
Fuel Consumption - City/Highway/Combined mpg	54/46/50	54/46/50
Horsepower (kW)	196 (146)	196 (146)
Cargo Capacity Behind Front Seats-Max. Cap. L (cu. Ft)	609 (21.5)	609 (21.5)
Approach Angle (Degrees)	16	16
Departure Angle (Degrees)	23	23

POWERTRAIN & MECHANICAL

ENGINE

2.0 Litre 4-cylinder DOHC 16-Valve	•	•
Hybrid Synergy Drive	•	•
BRAKES		
Electric Parking Brake (EPB)	•	•

STEERING MECHANICAL



¢	Ð	>	
то	YO	TA	

XSE AWD

•

Explore	(5) Build & Price	Competitive Comparison
Standard — Not Avail		SE AWD
Electric Power Steering (EPS)		•
SUSPENSION		

SUSPENSION			
Macpherson Strut Front Suspension	•	•	
Double Wishbone Rear Suspension	•	•	
TRANSMISSION			
Continuously Variable Transmission (CVT)	•	•	
Paddle Shifters	•	•	

INTERIOR

WINDOWS

Power Windows with Auto Up/Down for All Windows	•	•
Rear Window Defroster	•	•
Rear Privacy Glass	•	•
SEATS		
Heated Front Seats	•	•
Rear Foldable 60/40 Seats	•	•
Fabric Seats	•	-
Driver Seat Manual Adjustable Recline/Incline, Driver Seat Manual Adjustable Height, Driver Seat Manual Adjustable Fore/Aft	•	
Passenger Seat Manual Adjustable Recline, Passenger Seat Manual Adjustable	•	•
8-way Power Adjustable Drivers Seat	-	•
SofTex Seats	-	•
Driver Lumbar Support	-	•
STEERING WHEEL		
Tilt & Telescopic Steering Wheel	•	•
Heated Leather Wrapped Steering Wheel	•	•
CLIMATE CONTROL		
Automatic Climate Control	•	
Dual Zone Automatic Climate Control	-	•
INSTRUMENTATION		
4.2-in. colour TFT Multi Information Display	•	
7-in. Colour TFT Multi Information Display		•
INTERIOR MIRRORS		
Day and Night Mechanical Rear View Mirror	•	
Auto-Dimming Rear View Mirror	-	•



(5) Build & Price

Competitive	Comparison

STANDARD SPECIFICATIONS Standard — Not Available Available	SE AWD	XSE AWD
TRIM		
Scuff Plates	•	•
Leather Wrapped Shift Knob		•
TRUNK/CARGO		
Tonneau Cover	•	•

EXTERIOR

EXTERIOR		
Front & Rear Splash Guards	•	•
Power Slide / Tilt Moonroof		•
Rear Bumper Protector	_	•
Roof Rails	-	•

TIRES

P215/65R17	•	=
Tire Repair Kit	•	•
P225/55R18	-	•

EXTERIOR LIGHTING

LED Rear Combination Lamps	•	
Bi-Beam LED Headlamps	•	
Premium LED Rear Combination Lamps		•
Fog Lamps		•
Premium Bi-LED Headlamps		•

EXTERIOR MIRRORS

Power Adjustable Heated Exterior Mirrors	•	•
Integrated Signal Lamps	•	•

WIPERS

Variable Intermittent Wipers	•	•
Intermittent Rear Window Wiper	•	•

WHEELS

Wheel Locks	•	•
17" Alloy Wheels	•	-
18" Alloy Wheels		•
MECHANICAL FEATURES		
Hill-start Assist Control (HAC)	•	•



(5) Build & Price

Explore

Competitive Comparison



IMPORTANT PRODUCT INFORMATION

This page contains information and product warnings for a wide variety of specifications, not all of which will be specifications that come with your selected vehicle.

Global supply issues affecting the automotive manufacturing industry are causing new vehicle delivery delays and inventory of some vehicles may be limited. Please contact your local Toyota dealer for information about availability of your preferred Toyota vehicle

* Payload Capacity is the calculation of GVWR minus curb weight and should be used for comparison purposes only. The maximum amount of passenger and cargo weight your vehicle can carry is the Load Carrying Capacity indicated on the label(s) on the driver's doorjamb.

** Due to supply chain shortages, until further notice certain 2023 models equipped with the Digital Display Rear View Mirror will be built with the Auto-Dimming Mirror instead. Please reach out to a Toyota dealership for more details.

Connected Services (general mentions)

Driving while distracted can result in loss of vehicle control. Some features may be locked out while the vehicle is in gear. To reduce risk of accident while driving, exercise care when using the systems (even with the voice commands) and obey all local laws concerning use of the systems while driving (as some laws prohibit the use of electronic devices while operating a vehicle). Once the Connected Services by Toyota trial subscription expires, paid enrollment is required. Apple CarPlay, iPhone and Siri are trademarks of Apple Inc. Android Auto and Google Assistant are trademarks of Google LLC. A compatible customer phone pairing is required and customers are responsible for all data charges. Services are dependent upon connection to a compatible wireless network, provided by a third-party wireless service provider. Toyota is not responsible for cellular network discontinuance and will not provide compensation for reduced service availability.

Remote Connect. Use only if aware of circumstances surrounding vehicle and it is legal and safe to do so (e.g., do not remotely start engine if vehicle is in an enclosed space or vehicle is occupied by a child). Remote Connect depends on factors outside of Toyota' control, including an operative telematics device, a cellular connection, GPS signal, and the availability of a compatible wireless network, without which system functionality and availability may be limited or precluded. Digital Key also requires Bluetooth connectivity. Service may vary by vehicle and region. Requires app download and registration/subscription after trial (if applicable). Terms of Use apply. Data charges may apply. Remote start/stop not available on manual transmission-equipped vehicles. Services subject to change at any time without notice.

Safety Connect depends on factors outside of Toyota's control, including an operative telematics device, a cellular connection, GPS signal, and the availability of a compatible wireless network, without which system functionality and availability may be limited or precluded, including access to response center and emergency support. Stolen vehicle police report required to use Stolen Vehicle Locator. Automatic Collision Notification activates only in limited circumstances. Requires app download/registration and subscription after trial (if applicable). Service subject to change at any time without notice. Terms of Use apply. Service may vary by vehicle and region. See usage precautions and service limitations in Owner's Manual.

Drive Connect services not available in every city or roadway.

Service Connect information provided is based on the last time data was collected from the vehicle and is not real time data. Service Connect is not renewable as a stand-alone service and requires a subscription to any of Safety Connect, Remote Connect or Drive Connect upon trial expiration.

Birds Eye Camera: Cold weather and other environmental factors may limit system. Operates at low speed or when parked. Do not rely exclusively on the system as it is not intended to replace safe attentive operation of the vehicle. You should also look around outside your vehicle, over your shoulder and use your mirrors to confirm clearance.

Qi Wireless charging: Qi wireless charging may not be compatible with all mobile phones, MP3/WMA players and like models. When using the wireless charging system avoid placing metal objects between the wireless charger and the mobile device when charging is active. Doing so may cause metal objects to become hot and could cause burns.

Towing Capability: Before towing, confirm your vehicle and trailer are compatible, hooked up and loaded properly and that you have any necessary additional equipment. Do not exceed any Weight Ratings and follow all instructions in your Owner's Manual. The maximum you can tow depends on base curb weight plus the total weight of any cargo, occupants, and added vehicle equipment "Added vehicle equipment" includes additional standard/optional equipment and accessories added by the manufacturer, dealers, and for vehicle owners. The only way to be certain of your vehicle's exact curb weight is to weigh your vehicle witched weight of any require disabling or removing the kick sensor, and the sensor operation setting in your vehicle should be turned off. See Owner's Manual for limitations.

Toyota Safety Sense (TSS) Drivers should always be responsible for their own safe driving. Please always pay attention to your surroundings and drive safely. Depending on the conditions of roads, vehicles, weather, etc., the TSS systems may not work as intended.

Pre-Collisions System with Pedestrian & Bicyclist Detection: The TSS Pre-Collision System is designed to help avoid or reduce the impact speed and damage in certain frontal collisions only. The Pedestrian and Bicycle Detection system is designed to detect a pedestrian and bicyclist head of the vehicle, determine if impact is imminent and help reduce impact speed. It is not a substitute for safe and attentive driving. System effectiveness depends on many factors, such as speed, size and position of pedestrians and bicyclist, driver input and weather, light and road conditions. Do not overly rely on the Intuitive Intersection Support system. Always visually confirm that it is safe to proceed. System offectiveness depends on the traffic conditions and intersection configuration. Intersection Support will NOT detect pedestrians crossing the road in the same directive. Emergency Steering Assist may not operate if an oncoming vehicle or an obstacle that would prevent a safe evasive manoeuvre are detected.

Automatic High Beam: Automatic High Beam system operates at speeds above approximately 34 km/h. Factors such as a dirty windshield, variable weather, lighting conditions and hilly terrain will limit effectiveness, requiring the driver to manually turn it off.

Lane Departure Alert with Steering Assist: Lane Departure Alert with Steering Assist is designed to read lane markers under certain conditions and provide visual and audible alerts and slight steering force when lane departure is detected. It is not a collision-avoidance system or a substitute for safe and attentive driving.

Dynamic Radar Cruise Control: Dynamic Radar Cruise Control is designed to assist the driver and is not a collision-avoidance system or a substitute for safe and attentive driving practices. System effectiveness depends on many factors such as weather, traffic and road conditions.

Lane Tracing (Trace) Assist (LTA): Lane Tracing (Trace) Assist (LTA) is designed to read visible lane markers and detect other vehicles under certain conditions. When potential lane departure is detected, LTA provides a visual warning and either an audible alert or vibration in the steering wheel and can apply a slight steering force. It is not a collision-avoidance system or a substitute for safe and attentive driving. Effectiveness is dependent on many factors including road, weather and vehicle conditions.

Colours: Not all exterior and interior colour options are available for every model. Some colours are available at an additional cost. Contact your Dealer for more information.

Fuel efficiency estimates: Fuel efficiency estimates were determined using approved Government of Canada Test Methods. Actual fuel consumption will vary based on driving habits and other factors.

Blind Spot Monitor System and Rear Cross-Traffic Alert System: Do not rely exclusively on the Blind Spot Monitor System and Rear Cross-Traffic Alert System. They are not collision-avoidance systems or substitutes for safe and attentive driving.

Short Range Key Fob Remote Start: Active DCM required. DCM is active during connected services trial periods or with a paid subscription for connected services. Waiving your connected services will deactivate the DCM.

Details on the above features can be found in the Owner's Manuals (available on-line at toyota.ca) or through your local Toyota Dealer and pertains specifically to vehicles sold in Canada at authorized Toyota dealerships only. Every effort has been made to ensure the specifications and equipment described are accurate based on information available at time of creation of this Product Summary. In some cases, certain changes in production capacity, standard equipment, options or product delays may occur which would not be automatically reflected in this Product Summary. Toyota Canada Inc. reserves the right to make these changes without normacy website tovota: a is updated requilarly and it or your Toyota.

Date and mileage limitations refer to whichever comes first from the date of first purchase. Warranty coverage is subject to other terms and conditions. Refer to applicable Warranty and Maintenance Guide for full details.